2018 OUTCOME STUDIES

SERVICE ACCESS STUDY:

This study addressed the ease or difficulty in accessing the psychotherapy services of the corporation. The methodology used incorporated a review of randomly sampled referral tracking data sheets and/or intake data from our scheduling systems. Of 10,671 new clients entering treatment across all treatment modalities during fiscal year 2018; 10% or 1,0671 were reviewed for this study.

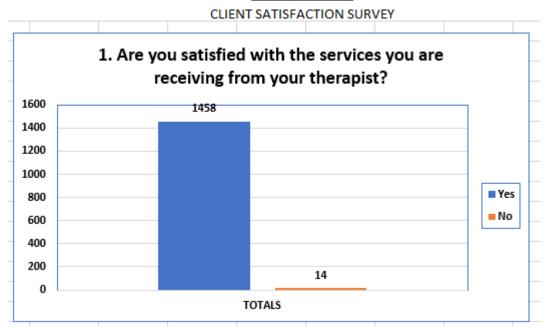
The study revealed from the time of initial contact with the clinic, to the date of entering treatment:

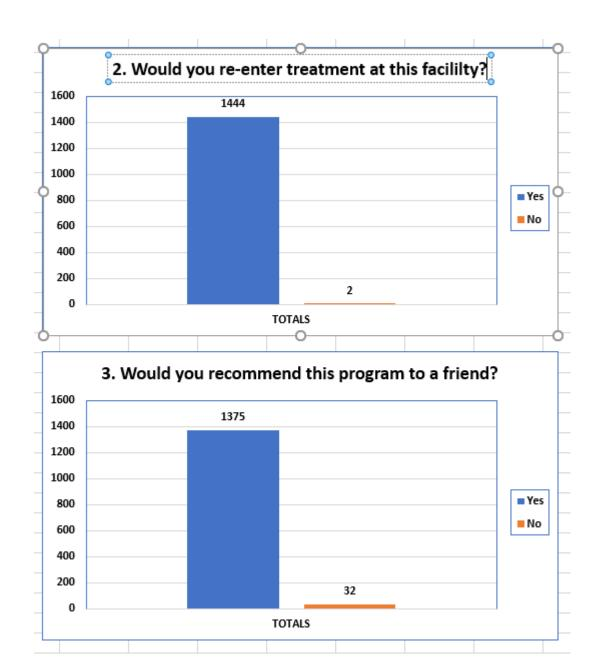
- 12.25% of new clients were seen within 4 days of their call.
- 81.23% of new clients were seen within 7 days.
- 6.52% were seen by a professional within 8 days or more.
- 87.5% entered treatment within 9 business days of their initial contact with the clinic.

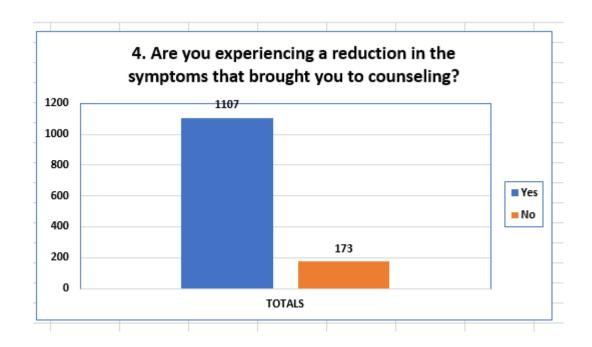
Management has long held that a threshold of 80% of callers seeking treatment, be able to access treatment within seven calendar days, of their initial call. It should be noted that this reflects *clients scheduled per their preference* for appointment day and time. It does not reflect appointments available sooner, that the client chose not to take. Management believes that the accessibility to services as measured by this methodology has proved to be very positive and will continue to work to reduce barriers to treatment.

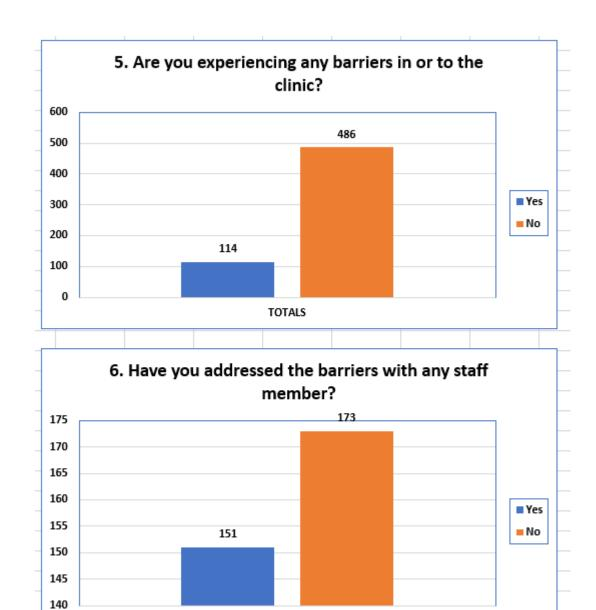
CLIENT SATISFACTION MEASURES



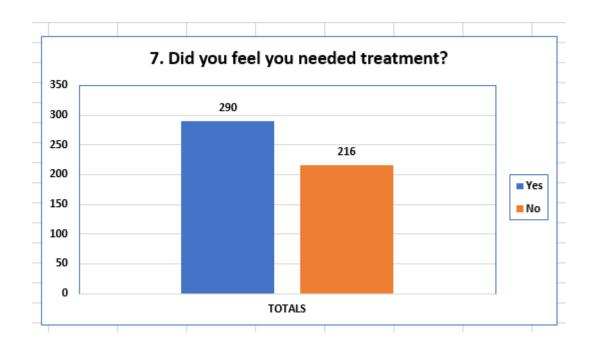


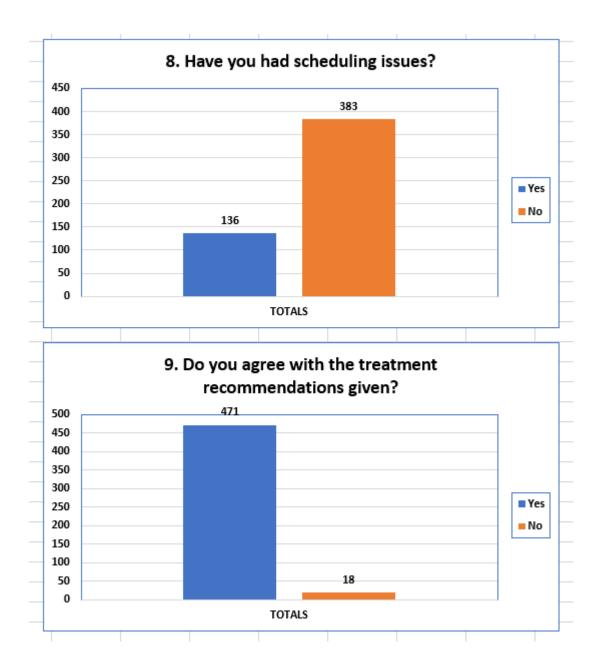


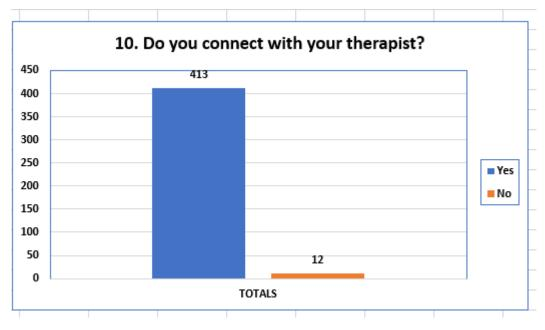


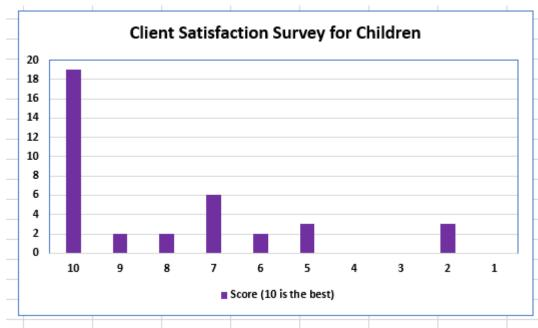


TOTALS







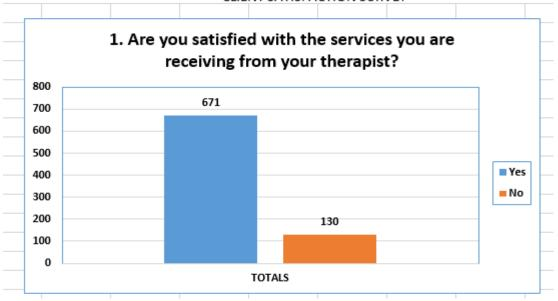


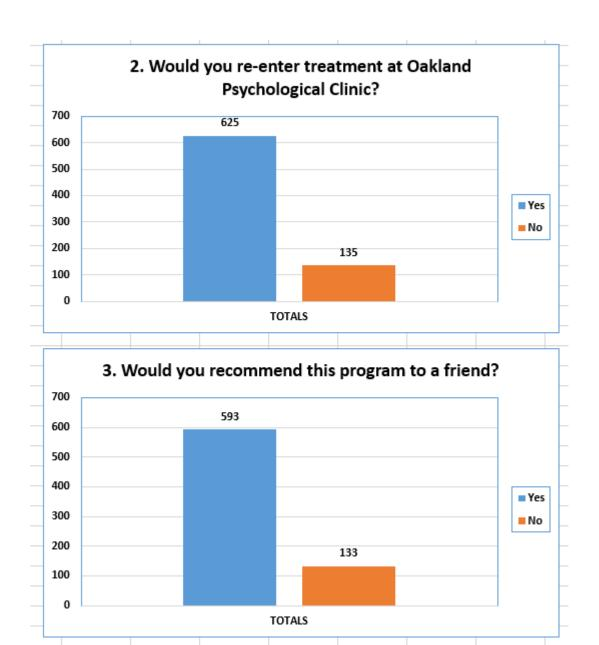
OPC 1st and 2nd Q 2018

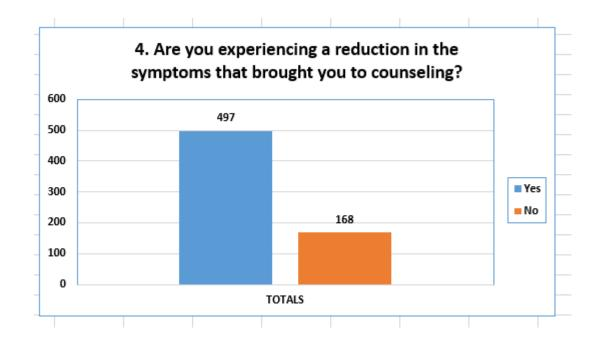
						20	018 Q18	Q2 To	tals							
Clinic	# Surveys	Q1	Q2	Q3	Q4	Q5	Q6	Q7	Q8	Q9	Q10	Q11	Q12A	Q12B	Q12C	Q13
Bloomfield	38	4.49	4.38	4.84	4.61	4.63	4.61	4.45	4.74	4.57	3.84	4.58	4.50	4.00	4.00	4.50
		2									5.5.					
Flint	53	4.41	4.47	4.74	4.38	4.66	4.47	4.24	4.62	4.54	4.25	4.53	4.38	4.13	4.14	2.50
Fraser	34	4.26	4.18	4.35	4.21	4.50	4.32	3.94	4.38	4.32	4.29	4.41	3.33	3.33	3.33	
Grand Blan	85	4.52	4.50	4.66	4.58	4.73	4.67	4.44	4.78	4.74	4.61	4.77	4.70	4.69	4.58	4.50
Lake Orion	90	4.39	4.38	4.57	4.33	4.44	4.32	4.19	4.43	4.33	4.28	4.41	4.33	4.17	4.25	4.1
Livonia	63	4.65	4.58	4.85	4.77	4.84	4.69	4.72	4.93	4.78	4.26	4.77	3.88	4.29	4.36	
Milford	100	4.59	4.56	4.79	4.60	4.76	4.69	4.60	4.78	4.70	4.63	4.68	4.83	4.61	4.75	3.0
Southfield	85	4.70	4.65	4.85	4.68	4.81	4.77	4.61	4.82	4.74	4.77	4.76	4.75	4.75	4.75	3.6
All Clinics	663	4.50	4.46	4.70	4.52	4.67	4.53	4.39	4.69	4.61	4.38	4.63	4.31	4.30	4.32	3.5
Answered:	12A	12B	12C	Q13												
ВН	7	7	7	0												
FL	4	4	4	2												
FR	3	3	3	5												
GB	9			2												
LO	2	2	2	1												
LI	1			0												
MI	5	6	6	3												
SO	12	11	12	1												
	43	43	43	14												

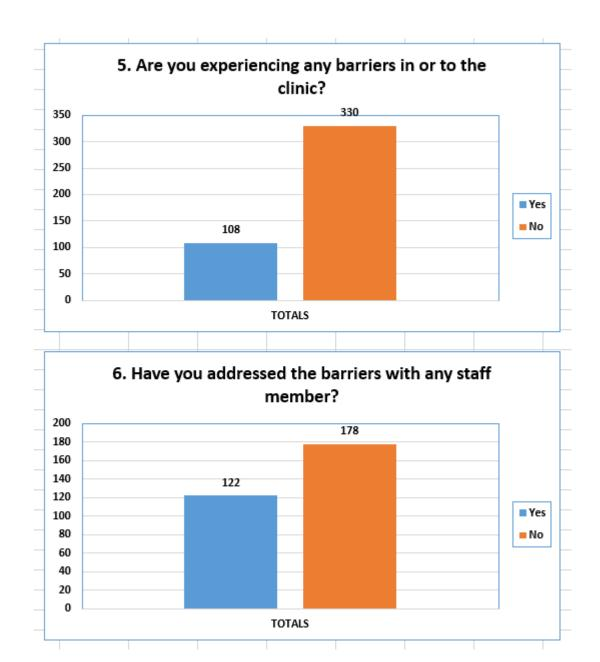
OPC 3rd and 4th Q2018

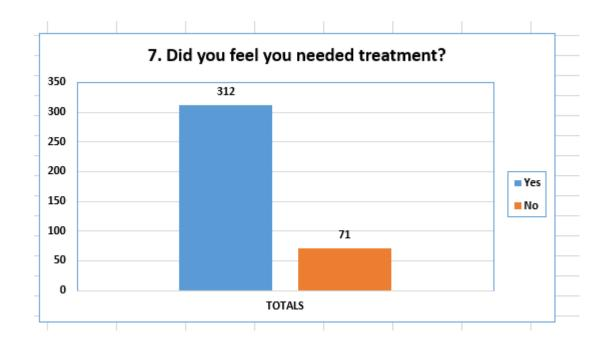


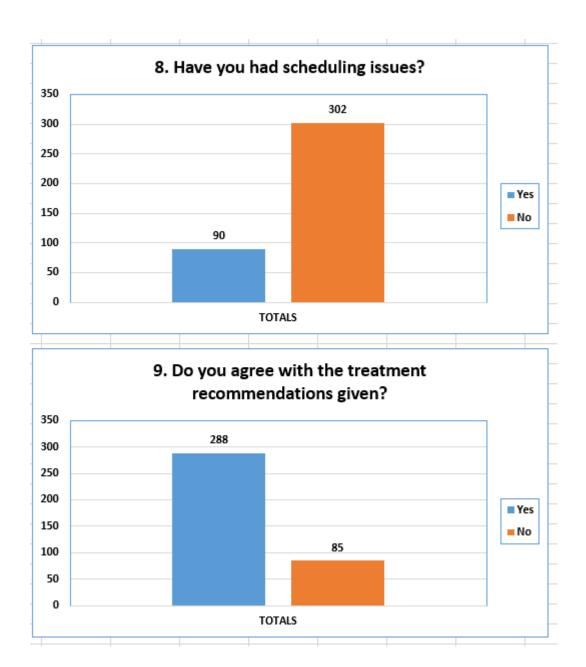


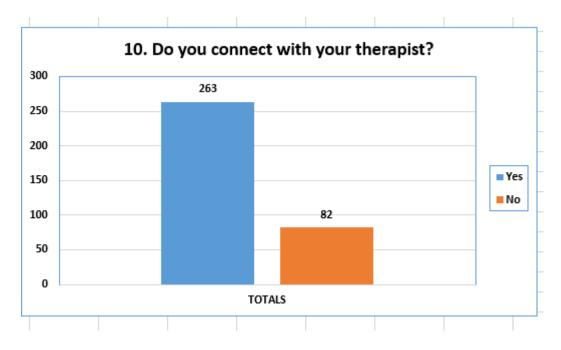






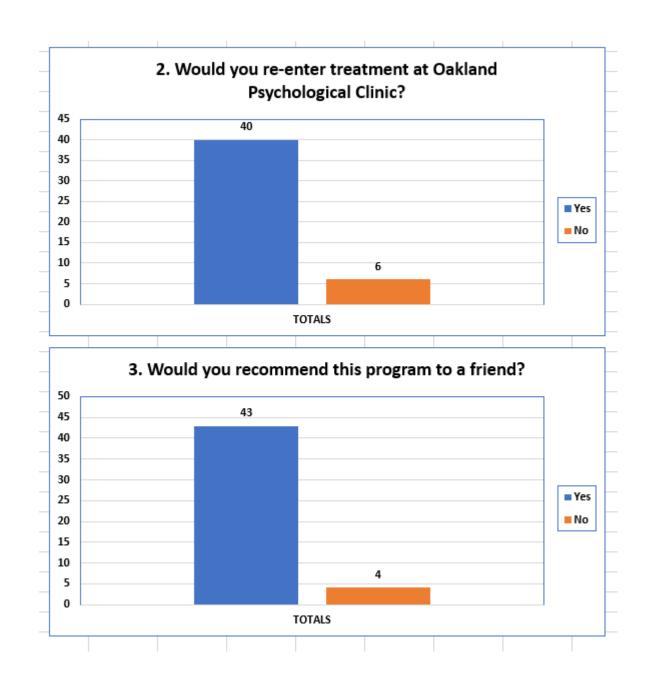


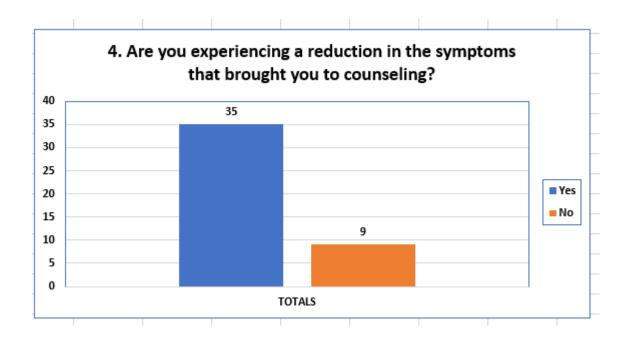


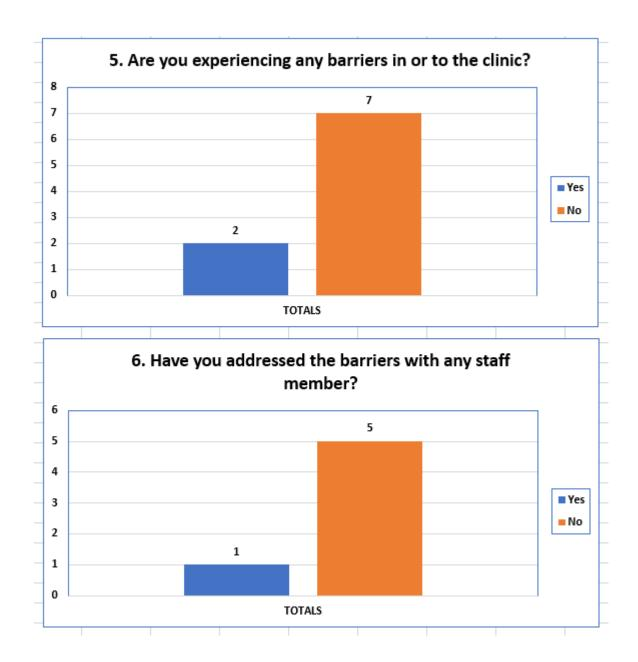


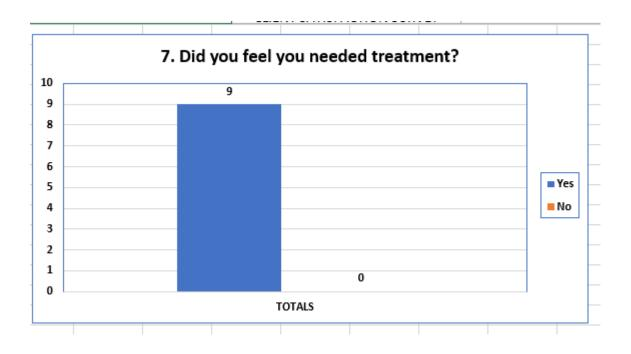
PCC DISCHARGE

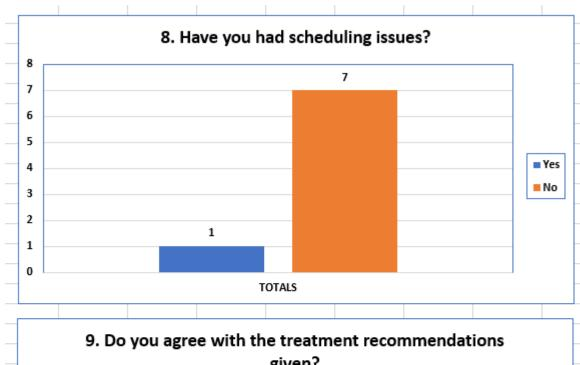


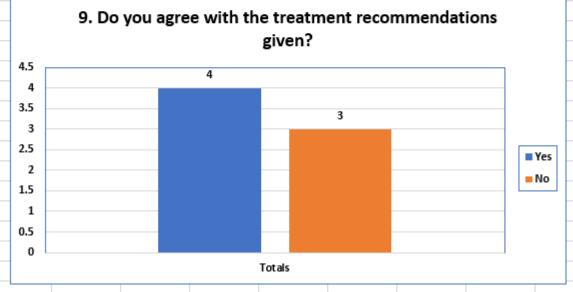


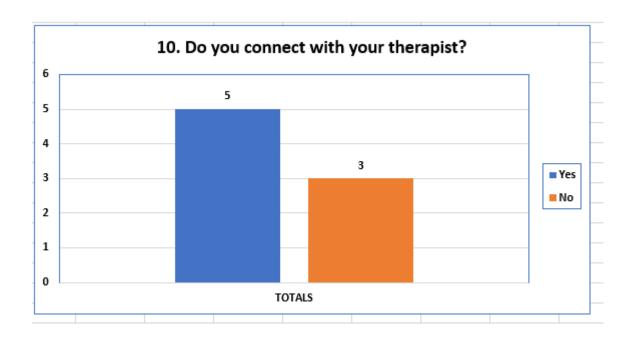












OPC DISCHARGE

